



Twin Force®

Bite Corrector Device

IMPROVED

Strength and durability for consistent results





Discover the strength and durability of Twin Force Bite Corrector

Twin Force Bite Corrector is a revolutionary orthodontic intraoral device for the correction of Class II and Class III dental occlusion.

Now, even your most non-compliant patients can make the move to an ideal Class I molar relationship faster with less discomfort than any other device on the market today. Twin Force Bite Corrector is an easy and quick device to use, and requires no adjustment.

And only Twin Force Bite Corrector offers continual dual force technology for fast, gentle continuous force to both the maxilla and mandible.

Get greater results in less time with Twin Force Bite Corrector

Class II or Class III correction can take anywhere from 6 to 12 months with standard treatment techniques. The *Twin Force* Bite Corrector can provide the same treatment results in half the time without patient compliance and frequent adjustments. No other device available today performs like *Twin Force* Bite Corrector. From its ease of use to its simplicity, *Twin Force* Bite Corrector is the device you've been looking for. You install it in minutes and let it do its job.



Precision is in the parts


The success of *Twin Force* Bite Corrector is inherent in its exceptional design. That's because *Twin Force* Bite Corrector is manufactured to the highest standards in the industry. And unlike other devices on the market, it is not associated with breakage due to the precision machining of this second generation *Twin Force* Bite Corrector.

High quality titanium clamps and screws reduce slippage. Plus, instead of using traditional hex screws that can strip or loosen, *Twin Force* Bite Corrector screws are square for a secure fit. All components are laser welded, ensuring that each part functions as a single unit, minimizing separation.



"I have achieved optimal results with the Twin Force Bite Corrector. Predictable Class II treatment therapy is enhanced with this patient friendly appliance."

Ravindra Nanda, BDS, MDS, PhD



Upgraded for strength and durability

Two times cycle life and smoother function— With redesigned Heat Straightened Superelastic Nickel Titanium springs

More robust connections—Using a continuous laser rotation welding process on joining components

Dependable and reliable—Nickel titanium springs exert continual low forces with predictable results in a minimal amount of time

Easy to use—Titanium components provide a secure lock onto the archwire, allowing every placement and removal of this single-piece appliance to be done chair side in just seconds

Time and cost savings—No waiting for the lab to fabricate the appliance

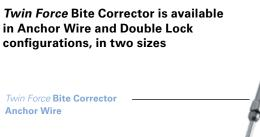
No patient cooperation required—Maximum results with minimal patient cooperation

Comfortable—Increased lateral excursion not found with most distalizing appliances

Versatile—Suitable for both extraction and non-extraction cases

More hygienic and more comfortable

Twin Force Bite Corrector takes the idea of functional aesthetics to a new level. The small, smooth, hygienic, dual force modules are enclosed in cylinders that don't create food traps. Plus, the increased lateral excursion feature makes the *Twin Force* Bite Corrector more comfortable than other devices, which translates to happier, satisfied patients.



Twin Force Bite Corrector

Double Lock





Twin Force Bite Corrector's size measuring for an even better patient fit

- Diagnose patient—Facially, skeletally, dentally, and functionally (condylar position).
- Begin with a fully pre-programmed appliance like Ortho Organizer's® Elite® Opti-MIM® Bracket System.
- 3. Align maxillary dentition to be normal as it relates to the maxilla.
- 4. Align mandibular dentition to be normal as it relates to the mandible.
- Lower arch should be flat, bite sufficiently open; a lower lingual arch is recommended.
- 6. To determine which size to use, follow the specific directions listed in the next column.

Size measuring directions

Twin Force Bite Corrector Anchor Wire

Class II

- a. Have the patient bite down.
- b. Measure from the distal edge of the lower cuspid bracket to the distal end of the upper molar facebow tube (Figure 1).
- c. See the chart below for measurement ranges (A) and part numbers.



Figure 1.

Class III

- a. Have the patient bite down.
- Measure from the distal edge of the upper cuspid bracket to the distal end of the lower 1st molar lip bumper tube (Figure 2).
- c. See the chart below for measurement ranges (A) and part numbers.

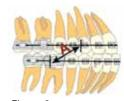


Figure 2

"A" Meas	surement	
Minimum	Maximum	Order Part Number
(mm)	(mm)	
27	36	424-211Ti
32	48	424-210Ti

Twin Force Bite Corrector Double Lock

Class II

- a. Have the patient bite down.
- b. Measure from the distal edge of the lower cuspid bracket to the mesial end of the upper 1st molar tube (Figure 3).
- c. See the chart below for measurement ranges (A) and part numbers.

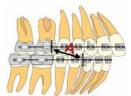


Figure 3.

Class III

- a. Have the patient bite down.
- b. Measure from the distal edge of the upper cuspid bracket to the mesial end of the lower 1st molar tube (Figure 4).
- c. See the chart below for measurement ranges (A) and part numbers.

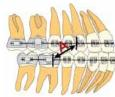


Figure 4.

"A" Measurement		
Minimum	Maximum	Order Part Number
(mm)	(mm)	
23	32	424-216Ti
27	36	424-215Ti

For more information on our products, orthodontic laboratory services and educational offerings, please contact us:

Customer Service: 888.851.0533 In the U.S.: 800.547.2000

Outside the U.S.: +(1) 760 448 8600 Canada: CERUM 800.661.9567 To fax an order: 800.888.7244

To fax an order outside the U.S.: +(1) 760 448 8607 To email an order: USASales@OrthoOrganizers.com

To email an order outside the U.S.: IntlOrders@OrthoOrganizers.com



1822 Aston Avenue Carlsbad, CA 92008 USA OrthoOrganizers.com